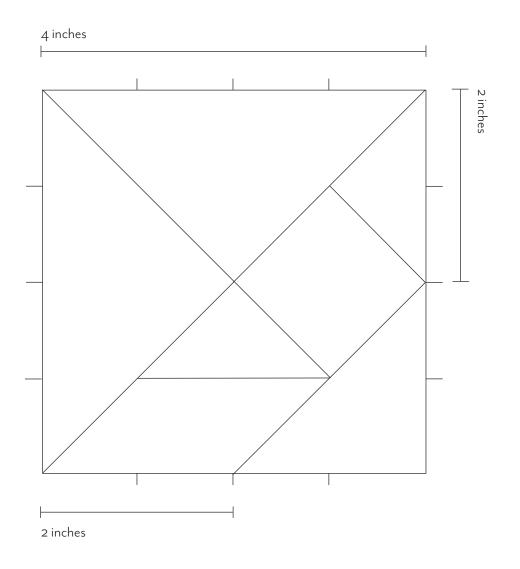
Tangram Templates

Includes:

Tangram Pieces Cutting Guide Tangram Pieces Template Colorful Tangram Pieces Solid Tangram Pieces Colorful Tangram Cards Solid Tangram Cards





You can easily measure out the pieces for your own tangram pieces; measure a square that is 4 inches, and then mark along the edges at every inch. These will be points at which you will connect the lines.

** Note that you will be using both sides of the parallelogram, so keep that in mind if you are coloring the paper - this shape will be double-sided.


Tangram Pieces Template

 PRINT and CUT neatly and carefully on the solid lines. There are 2 sets.







Colorful Tangram Pieces, CUT on edges




Solid Tangram Pieces, CUT on edges



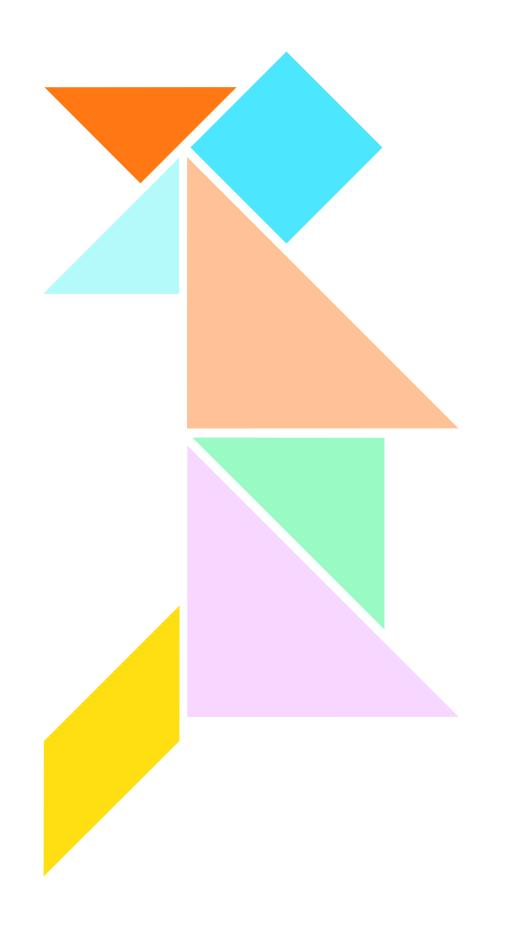



















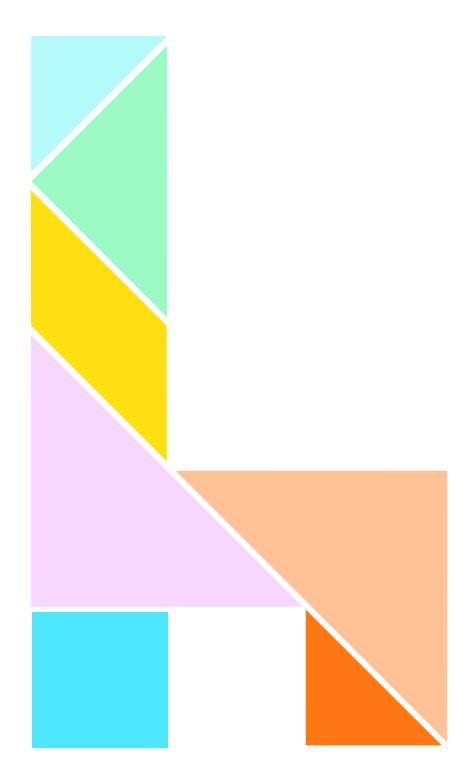












2 FOLD here

1 CUT here





